



Copyright: Helen Shrimpton, 2018. All rights reserved. By: Helen at <a href="https://www.crystalsandcrochet.com">www.crystalsandcrochet.com</a>



Sponsored by Stylecraft yarns



## US terms used throughout Abbreviations

St, sts	Stitch, stitches	Sc	Single crochet	ВІ	Back Loop
R	Round	Hdc	Half double crochet	Fl	Front Loop
Ch	Chain	Dc	Double crochet	Вр	Back Post
SI-st	Slip stitch	Tr	Treble crochet	Fρ	Front Post
Yo	Yarn over	Dtr	Double treble crochet		

[] Hints: Are typed in italics and coloured purple, they are to help and guide you and hopefully make life a little easier, especially for beginners.

Reference to photos is [P] with the relevant photo number

- \* \* Repeat instructions between asterisks the amount of times specified.

  This is normally a repeat for a complete side and will consist of multiple instructions.
- () or () Repeat instructions between parentheses the amount of times specified. This is a lower level repeat.

## Special Stitches

There are no special stitches in this part.

84. Join with a standing sc between last 2 sts of any long side [P1], skip next st, \*Short side: in ch-2 corner space (sc, ch 2, sc), (skip next st, sc between sts) 203 times,


Long side: in ch-2 corner space (sc, ch 2, sc), (skip next st, sc between sts) 231 times. \* [P2,3]

Repeat from \* to \* twice, omit last sc.

Join to standing sc with a sl-st.

Stitch count: Short side: 205 sc, 1 ch-2 corner space.

Long side: 233 sc, 1 ch-2 corner space.



85. Ch 3, [*counts as dc*], dc in next st, [P1]

\*Short side: in ch-2 corner space (2 dc, ch 2, 2 dc), dc in next 205 sts,


Long side: in ch-2 corner space (2 dc, ch 2, 2 dc), dc in next 233 sts. \* [P2,3]

Repeat from \* to \* twice, omit last 2 dc.

Join to top of ch-3 with a sl-st.

Stitch count: Short side: 209 dc, 1 ch-2 corner space.


Long side: 237 dc, 1 ch-2 corner space.



86. Ch 4 [counts as dc plus ch-1], skip next st, dc in next st, ch 1, skip next st, [P1] \*Short side: in ch-2 corner space (dc, ch 1, dc, ch 2, dc, ch 1, dc), (ch 1, skip next st, dc in next st) 104 times, ch 1, skip next st,

Long side: in ch-2 corner space (dc, ch 1, dc, ch 2, dc, ch 1, dc), (ch 1, skip next st, dc in next st) 118 times, ch 1, skip next st. \* [P2,3]

Repeat from \* to \* twice, omit last ch-1, dc, ch-1. Join to 3<sup>rd</sup> ch, fasten off, and secure ends. Stitch count: Short side: 108 dc, 107 ch-1 spaces, 1 ch-2 corner space. Long side: 122 dc, 121 ch-1 spaces, 1 ch-2 corner space.



87. Join with a standing **bpsc** around last st of any long side, [P1]

\*Short side: in ch-2 corner space (sc, ch 2, sc),

**bpsc** around next st, working in front of ch-1 space dtr in ch-2 space R85, [P2] (**bpsc** around next st, working in front of ch-1 space dtr in skipped st R85)105 times, [P3] **bpsc** around next st, working in front of ch-1 space dtr in ch-2 space R85, **bpsc** around next st,

Long side: in ch-2 corner space (sc, ch 2, sc),

**bpsc** around next st, working in front of ch-1 space dtr in ch-2 space R85, (**bpsc** around next st, working in front of ch-1 space dtr in skipped st R85) 119 times, **bpsc** around next st, working in front of ch-1 space dtr in ch-2 space R85, **bpsc** around next st. \* [P4,5]

Repeat from \* to \* twice, omit last bpsc.

Join to standing bpsc, fasten off, and secure ends.

Stitch count: Short side: 2 sc, 108 bpsc, 107 dtr, 1 ch-2 corner space.

Long side: 2 sc, 122 bpsc, 121 dtr, 1 ch-2 corner space.



88. Join with a standing dc in last st of any long side, [P1] \*Short side: in ch-2 corner space (2 dc, ch 2, 2 dc), dc in next 217 sts,


Long side: in ch-2 corner space (2 dc, ch 2, 2 dc), dc in next 245 sts. \* [P2,3]

Repeat from \* to \* twice, omit last dc.

Join to standing dc, fasten off, and secure ends.

Stitch count: Short side: 221 dc, 1 ch-2 corner space.

Long side: 249 dc, 1 ch-2 corner space.



89. Join with a standing sc in last st of any long side, [P1] \*Short side: in ch-2 corner space (sc, ch 2, sc), skip next st, sc in next 220 sts,


Long side: in ch-2 corner space (sc, ch 2, sc), skip next st, sc in next 248 sts. \* [P2,3]

Repeat from \* to \* twice, omit last sc.

Join to standing sc with a sl-st.

Stitch count: Short side: 222 sc, 1 ch-2 corner space.

Long side: 250 sc, 1 ch-2 corner space.



90. Ch 3 [counts as dc], dc in next st, [P1] \*Short side: in ch-2 corner space (2 dc, ch 2, 2 dc), dc in next 222 sts,

Long side: in ch-2 corner space (2 dc, ch 2, 2 dc), dc in next 250 sts. \* [P2,3]

Repeat from \* to \* twice, omit last 2 dc. Join to top of ch-3, fasten off, and secure ends. Stitch count: Short side: 226 dc, 1 ch-2 corner space.

Long side: 254 dc, 1 ch-2 corner space.



## End part 8

Approx. size:

Double Knitting 4mm G hook: Short side: 51 inches/129.5 cm Long side: 59 ½ inches/151 cm

Aran 5.5mm hook:

Short side: 59.5 inches/151 cm Long side: 73.5 inches/187 cm